

# A Modeling and Analysis Tool: Times

## Jong-Hoon Lee Dependable Software Laboratory Konkuk University





#### Index

- What is *Times*?
- Features of *Times* 
  - Main features
    - Graphical Editor
    - Simulator
    - Verifier
    - Code Generator
- Applied Simple Examples
  - Examples in Tutorial





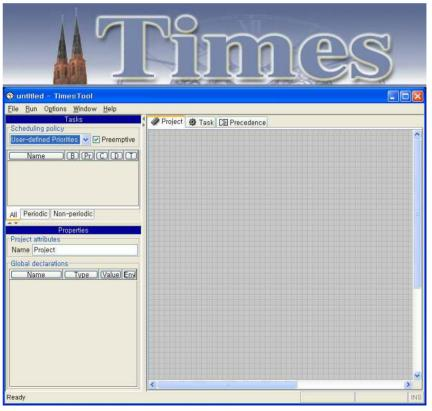
# A modeling and analysis tool: Times What is Times?





#### What is Times?

- A modeling and schedulability analysis tool
  - Features for real-time embedded Systems
  - Verifying the system based on model
- Developed at Uppsala Univ.
  - UPPAAL







A modeling and analysis tool: Times

# **Features of Times**






#### Features of Times - Environment

- Runnable Platform
  - Windows
    - 32bit / 64bit?
  - Linux
  - Solaris









#### Features of Times – Main Features

- Graphical Editor
  - For expended Timed Automata(task model)
  - User can specify tasks with parameter such as deadline, priority, etc.
- Simulator
  - Validate the dynamic behavior of the system
  - See how the tasks execute according to task parameter and a given scheduling policy
- Verifier for Schedulability
  - Can check all task instances meet their deadlines
    - Based on the DBM techniques and implemented based on the UPPAAI
    - Verification tool and Schedulability analysis tool
- Code Generator
  - Generate C code from the model
    - For brickOS
    - For platform-independent





#### Features of Times – Main Features

- DBM Technique & UPPAAL
  - DBM(Difference Bound Matrices)
    - Data structures to represent clock constraints in timed automata
    - Used in UPPAAL
  - UPPAAL
    - Tool for modeling, simulation and verification of real-time embedded system
      - Simulator
      - Model-Checker
    - Commercial tool





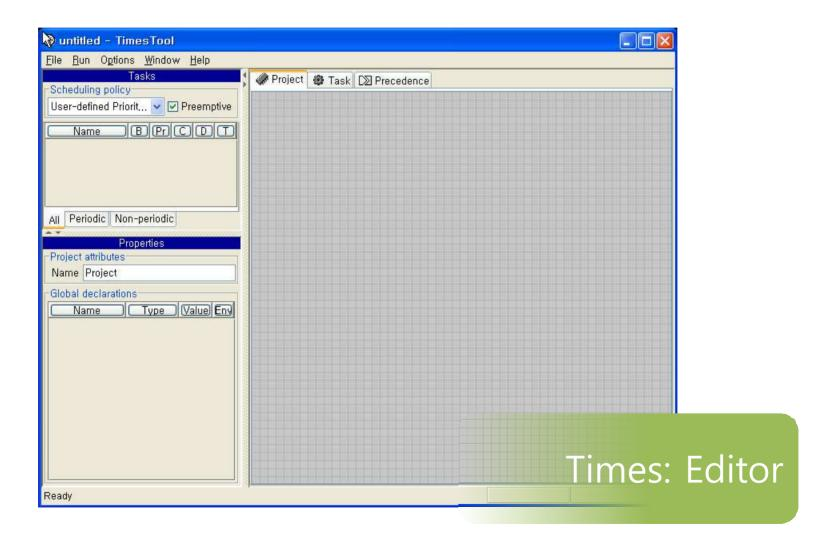
A modeling and analysis tool: Times

# Examples





#### Examples







#### Examples – Editor

• Creating new project

<ul> <li>Creating tasks</li> </ul>	够 C:₩D₂cuments and Settings₩jhLee₩바탕 화면₩empty.xml* - TimesTool	
	Eile Bun Options Window Help	
	Tasks 🖉 🖉 Simple 🚳 Task 🖓 Precedence	
	Scheduling policy	
	Deadline Monotonic 🔽 Preemptive	
	ærtask1 S D 0 inf 0	
	🞯 task2 P D 0 inf 0	
Behavior of tasks	Add periodic task Add controlled task	
	All Periodic Non-perio Remove task(s)	
	Oper task	
Attributes of tasks	Project attributes	
- Behavior	Name Simple	
- Priority	Global declarations	
- Execution time		
- Deadline		
- Period(time		
interval)		
	Ready	INS





• Setting task property

	S C:₩Documents and Settings₩jhl	.ee₩바탕 화면₩empty.xml* - TimesTool	
	<u>F</u> ile <u>R</u> un O <u>p</u> tions <u>W</u> indow <u>H</u> elp		
	Tasks         Scheduling policy         Deadline Monotonic       ✓         Preemptive         Name       B       Pr       C       D         task1       S       1       0       inf       0         task2       P       2       0       inf       0	Simple     Task     Description       task1+     Interface     Input       Input     Semaphores     Code pointer	
	All Periodic Non-periodic		
Attributes of tasks	Attributes Attribute Value		
	Name task1 Behaviour Sporadic Priority 1		
	Computing time 0		
	Deadline inf		
	Period 0		
	Offset 0		
	Max # of tasks 1		
Task code editor		<	>
	Ready	Lin	ie 1, Col. 1 👘 INS





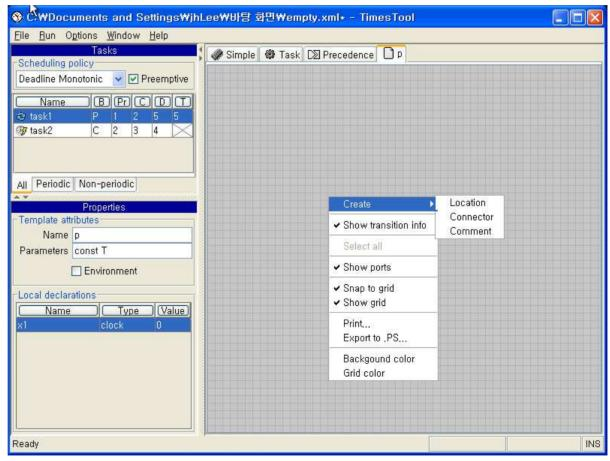
• Creating template

S C: WDocuments and Settings Wil	hLee₩바탕 화면₩empty.xml∗ - TimesTool	
<u>File Run Options Window H</u> elp		
Tasks         Scheduling policy         Deadline Monotonic       ✓       Preemptive         Name       B       Pr       C       D         Image: Start S	Add template Remove template	
All Periodic Non-periodic Properties Project attributes Name Simple Global declarations		
Name Type (Value) Env		
Ready		INS





• Creating automaton







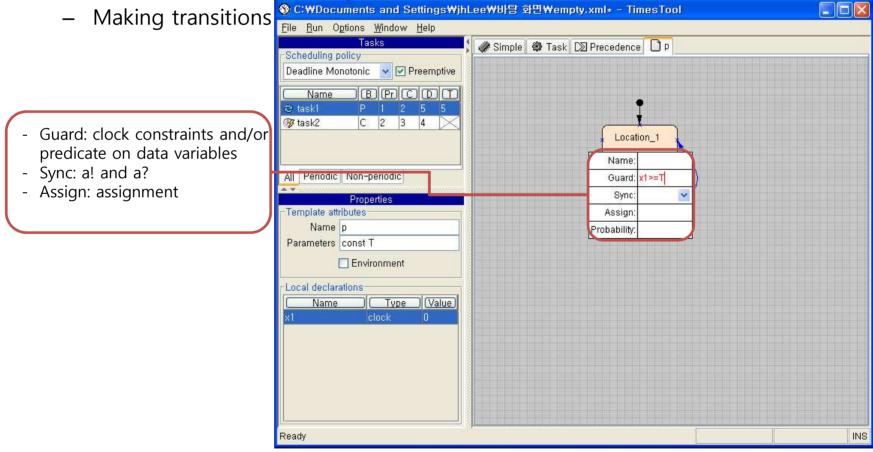
- Creating automaton
  - Making locations
  - Associate the location with task

S C: WDocuments and Settings Wihl	_ee₩바탕 화면₩empty.xml± - TimesTool	
<u>F</u> ile <u>R</u> un O <u>p</u> tions <u>W</u> indow <u>H</u> elp		
Tasks	Ø Simple 🕮 Task D∑ Precedence 🗋 P	
Scheduling policy		
Deadline Monotonic 🔽 🗹 Preemptive		
Name B Pr C D T		
e9 task1 P 1 2 5 5	•	
🎯 task2 C 2 3 4		
	Location_1	
All Periodic Non-periodic		
Properties	Name: Location_5	
Name p		
Parameters const T		
	Invariant	
Environment		
Local declarations		
Name Type (Value)		
×1 clock 0		
Ready		INS





• Creating automaton







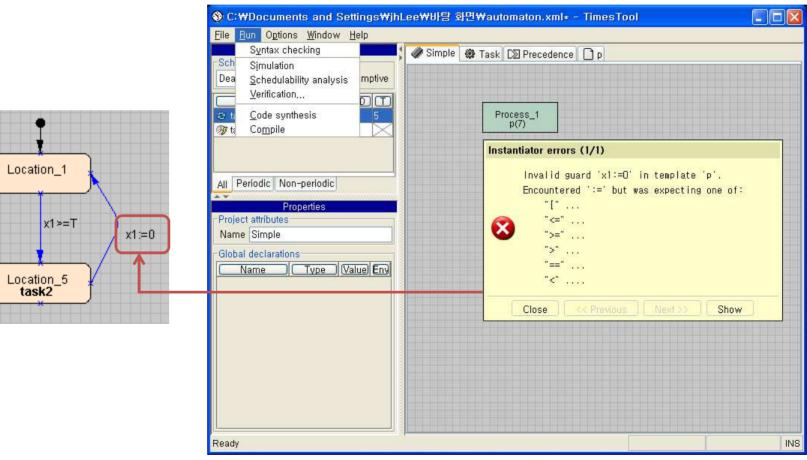
• Creating process

	Lee₩바탕 화면₩automaton.xml+ - TimesTool	
<u>F</u> ile <u>R</u> un O <u>p</u> tions <u>W</u> indow <u>H</u> elp		
Tasks         Scheduling policy         Deadline Monotonic       ✓       Preemptive         Name       B       Pr       C       D         Wate       B       P       C       D       T         Wate       D       1       2       5       S         Wate       C       2       3       4	Simple Task D Precedence p Name: Process_1 Template: p Parameters: 7	
All Periodic Non-periodic Properties Project attributes Name Simple		
Global declarations           Name         Type         Value         Env		
Ready		INS





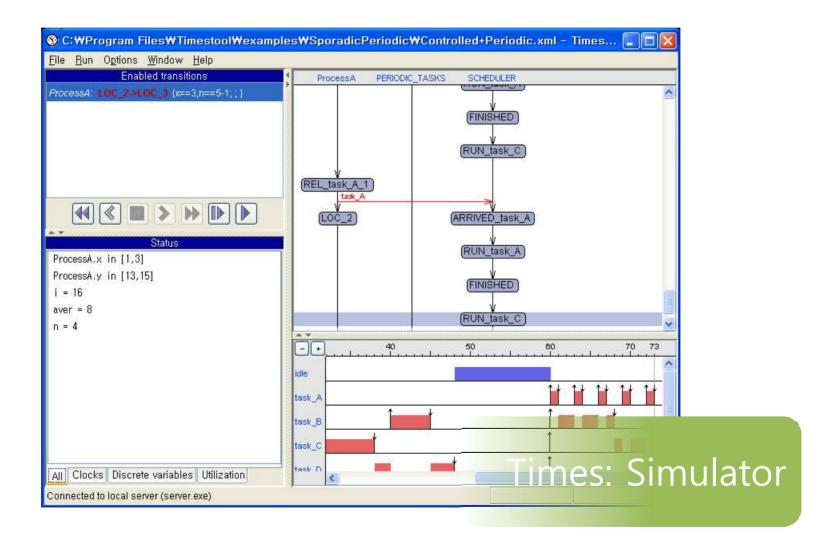
• Syntax checking







#### Examples

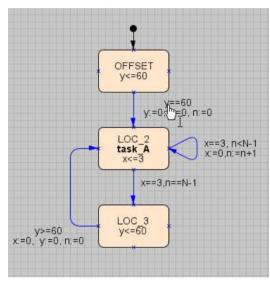






#### Examples – Simulator

#### • Example for Simulator



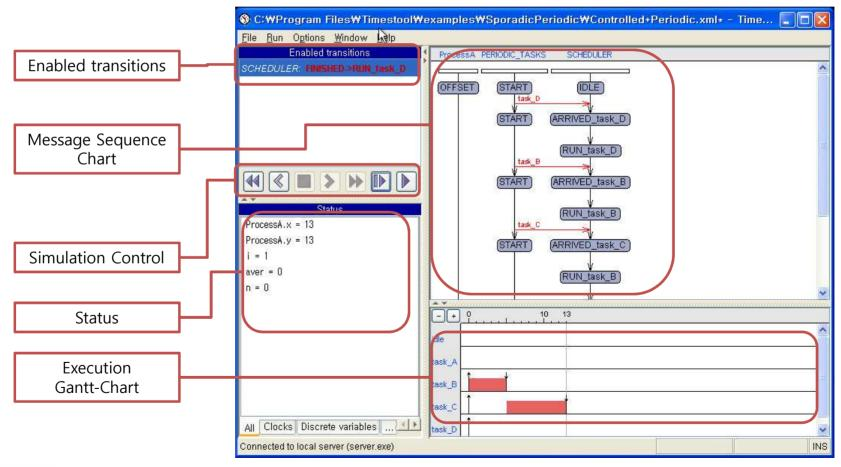
Y C:WProgram FilesWTimestoolW File Run Options Window Help	/examples\SporadicPeriodic\Controlled+Periodic.xml+ - Time
Tasks Scheduling policy	SporadicPeriodic 🐲 Task 🕅 Precedence 🗋 Automaton_A
Deadline Monotonic               Preemptive           Name         B         Pr         C         D         T <i>W</i> task_A         C         4         1         3 <i>W</i> task_B         P         3         5         20         20 <i>W</i> task_C             P             2             8             28             30 <i>W</i> task_D             P             1             5             30             30	ProcessA Automaton_A(5)
Image: start with the start with t	Periodic B
Global declarations           Name         Type         Value         Eny           i         int         0	Periodic C
aver int 0 n int 0	Periodic D
leady	





#### Examples – Simulator (Cont'd)

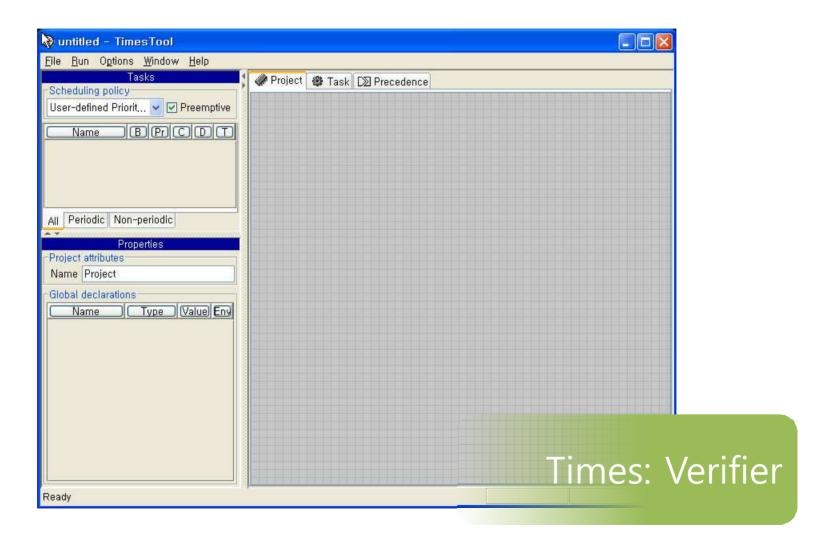
#### • Simulation







#### Examples

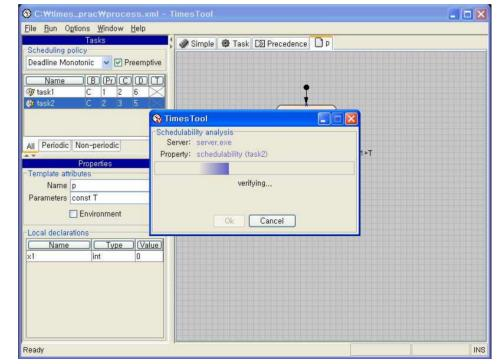






#### Examples – Verifier

- Verifier
  - Schedulability Analysis
    - All the tasks in the system managed to meet their deadlines in all possible execution traces
    - If the answer is satisfied, observe worst-case response time of each task.
  - Verifying Model Properties
    - Checking the Model against specified properties







#### Examples – Verifier (Cont'd)

• Schedulability analysis

	😵 C:\Program Files\Timestool\examples\SporadicPeriodic\Controlled+Periodic.xml - Times 🔳 🗖	×
	File Bun Options Window Help	
Worst Case Response Times Name C WCRT D task_A 1 1 3 task_B 5 8 20 task_C 8 18 28 task_D 5 28 30		
Close	Ready Contract Contra	INS



#### Examples – Verifier (Cont'd)

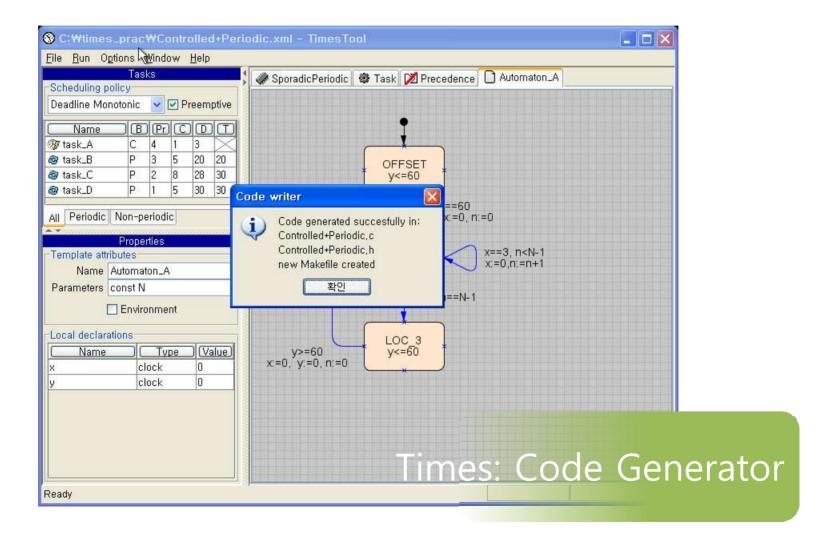
#### • Verifying Model Properties

	😵 C:\Program Files\Timestool\examples\SporadicPeriodic\Controlled+Periodic.xml - Times 🔳 🗖	<
	<u>F</u> ile <u>R</u> un O <u>p</u> tions <u>W</u> indow <u>H</u> elp	
Times Tool         Model check         Server: server,exe         Property: E<>> (aver>5)         SATISFIED         Ok         Show trace	Tasks       SporadicPeriodic       Task       Precedence       Automaton_A         Deadline Monotonic <ul> <li>Preemptive</li> <li>ProcessA</li> <li>Task.B</li> <li>P 3</li> <li>S 20</li> <li>ProcessA</li> <li>Automaton_A(5)</li> <li>Pask.D</li> <li>P 1</li> <li>Periodic</li> <li>Non-periodic</li> <li>Properties</li> <li>Project attributes</li> <li>Name</li> <li>SporadicPeriodic</li> <li>Froject attributes</li> <li>Name</li> <li>Type</li> <li>It is possible for the shared variable aver to become great er than 5.</li> <li>It is possible for the shared variable aver to become great er than 5.</li> <li>Periodic D</li> <li>P</li></ul>	
If properties are not satisfied, show counterexample		
	Ready	S





#### Examples







# Thank You!



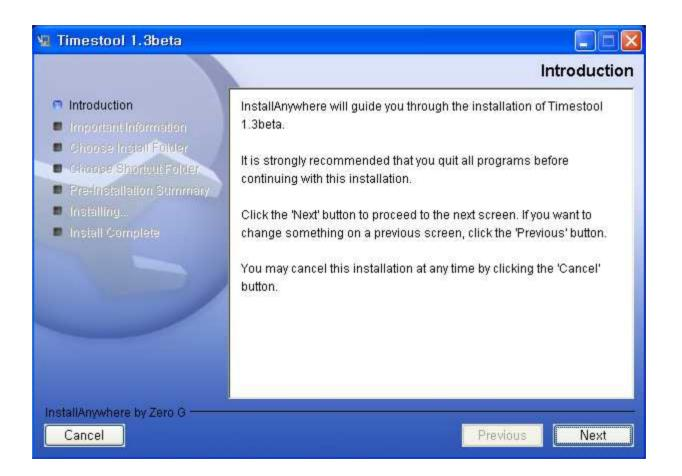


A modeling and analysis tool: Times

## Installation

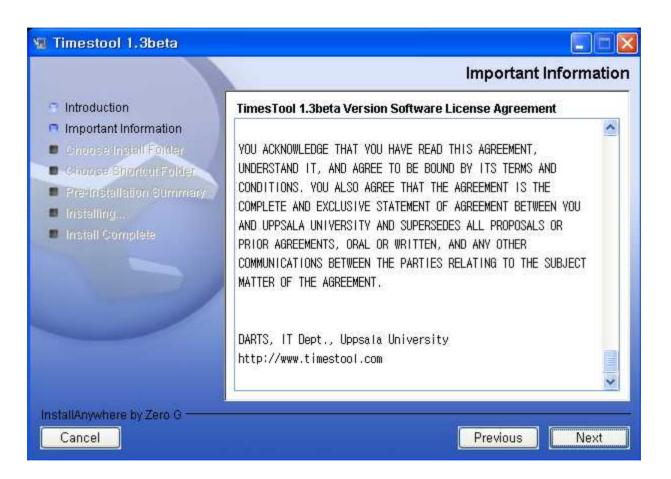
















😼 Timestool 1.3beta	
	Choose Install Folder
Introduction	Where Would You Like to Install?
Important Information	C:₩Program Files₩Timestool
Choose Install Folder	Restore Default Folder Choose
Pre-Installation Summary	
Installing	
Install Complete	
InstallAnywhere by Zero G	
Cancel	Previous Next





		Choose Shortcut Folder
<ul> <li>Introduction</li> <li>Important Information</li> <li>Choose Install Folder</li> <li>Choose Shortcut Folder</li> <li>Pre-Installation Summary</li> <li>Installing</li> <li>Install Complete</li> </ul>	<ul> <li>Where would you like to create prod</li> <li>In a new Program Group:</li> <li>In an existing Program Group:</li> <li>In the Start Menu</li> <li>On the Desktop</li> <li>In the Quick Launch Bar</li> <li>Other:</li> <li>Don't create icons</li> </ul>	Timestool
	Create Icons for All Users	











